

Thank you for choosing Haunted Hill Farm!

Valuable feedback like yours helps us make our products even better and helps other potential customers on their shopping journey!

If you're fully satisfied, we would love for you to leave us a review where you purchased the product.



If you have any questions, concerns or suggestions, please contact us directly. Our team is here to help!





**888-840-4559** (9AM to 5PM Eastern Time, M-F)

In the unlikely event that you experience a problem, please provide pictures and a description of the problem, a receipt (if available), name and address of the purchaser and the name of retailer where you purchased the product.

#### Please do not return this item to the retailer.

See the full Haunted Hill Farm collection and get online support for assembly, troubleshooting, care and maintenance at:

www.HauntedHillFarm.com

# LUNGING PUMPKIN CARVER™

# Installation and Operating Instructions

Keep all plastic and wire parts away from children.

The model number of your item is printed on the side of your carton.

Always use this number to identify your item.

Thank you for your purchase of this quality Halloween decor. With proper use and care, your Halloween decor will provide you with years of enjoyment. Please follow the instructions on how to assemble and disassemble your item. If you should have any problems with your item, or you have any questions, DO NOT return it to the place of purchase. Please call our toll-free number: **1-888-840-4559** and a customer service representative will assist you. Enjoy your Holiday!



ALL NEW MATERIALS: METAL, FOAM, PLASTIC, POLYESTER.

Surface washable only.

LUNGING PUMPKIN CARVER™ is a trademark of TEKKY.

Copyright © 2018.

All Rights Reserved.


MADE IN CHINA

## **ASSEMBLY INSTRUCTIONS**

Please note: Make sure to add batteries to the battery pack prior to assembly for easier access (batteries not included).

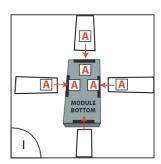
Your package includes:

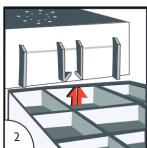
MODULE (1), 4 FEET (2), SAND BAG (3), 6V 2A ADAPTER (4), FOOT REMOVAL KEY (5), POLE (6), PUMPKIN (7), HEAD & BODY(8)



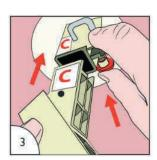
## **ASSEMBLY INSTRUCTIONS**

- 1. Insert three FEET labeled A into the bottom of MODULE. Snap to lock. (Match A to A). Insert the remaining foot to complete FEET assembly.
- 2. IMPORTANT: Press to make sure each FOOT is flush with MODULE. To remove FOOT, insert FOOT REMOVAL KEY (included) into holes on bottom to release locks, twist and pull.



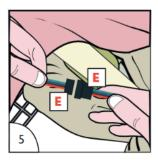


- 3. Push in circular locking pin located beneath the dress on the BODY & HEAD.
- 4. Insert pole and release locking pin when pole is firmly seated. (Match C to C)



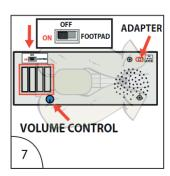


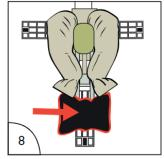
- 5. Push in circular locking pin located on the modeule pole and insert pole connected to the BODY & HEAD. Release locking pin when BODY & HEAD are firmly seated. (Match D to D)
- 6. Insert wire from MODULE into wire coming from BODY & HEAD. (Match E to E)





- 7. Place PUMPKIN in front of Carver, the insert wire from MODULE into wire coming from PUMPKIN. (Match F to F)
- 8. Connect 6V2A ADAPTER (included) or insert 4 AA alkaline batteries into the battery compartment located on the MODULE. Turn the switch to the ON position to operate in Sound or IR SENSOR activation mode. Make a loud sound (clap), or move in front of the item to activate. Adjust volume control knob as needed. Turn item OFF when not in use.
  - a. IR SENSOR NOTE: The sensing distance and the ambient temperature are directly related. When the ambient air temperature is cooler (farther from body temperature (98.6° F)), the sensor distance will be longer. When the ambient air temperature is warmer (closer to body temperature 98.6° F)), the sensing distance will be shorter.





9. Place SANDBAG onto the top of the BACK FOOT to secure the item to the ground.



#### To avoid damage do not pick item up while SANDBAG is on top of BACK FOOT.

10. Position dress around MODULE. Attach dress to FEET with hook and loop fasteners. Position the hands and arms to match illustration and position pumpkin out in front of the Pumpkin Carver with enough distance for the item to activate optimally.

Note: Item may jump or pop up so leave enough clearance.

## TROUBLESHOOTING AND FAQ

Q: My animatronic is not turning on:

A: Check the battery pack connection. Ensure all batteries are attached and battery pack cover is secure. Check to make sure the power switch is turned on.

Q: My figure is not lighting up

A: If your figure has a light component, check the wires on the inside of the body to make sure all plugs are properly secured. Once secured, please check the battery back and on/off switch to make sure both are on/attached.

Q: Where is the Battery pack on my figure?

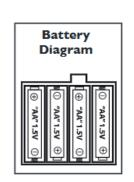
A: Please check the back of the figure underneath the clothing. The Battery pack may be covered with a small fabric covering.

### IMPORTANT SAFETY INSTRUCTIONS



# Warnings

- 1) This product is for indoor or covered outdoor use only. Do not place in direct sunlight.
- 2) This product is for decoration only and is not a toy. Small parts and choking hazard. Use caution with children under the age of 14.
- 3) Do not position the decoration near candles, sources of heat, or in direct sunlight.
- 4) The decoration cannot be connected to the power supply directly.
- 5) Decoration should be on a level, stable surface to prevent it from falling over
- 6) This product is fragile and should be assembled with care.
- 7) Surface washable only.
- 8) Please follow the steps and requirements specified in the instruction to ensure safety and reliability during the installation.



#### **BATTERY INSTRUCTIONS AND CAUTIONS**

Battery installation and removal should be performed by an adult. Remove batteries when not in use.

Use only batteries recommended in the instructions.

Do not mix new and used batteries.

Do not mix alkaline, carbon-zinc, nickel-cadmium, rechargeable or different types of batteries.

Be mindful to insert batteries with the correct polarity (+/-) as indicated. Remove all exhausted batteries.

Rechargeable batteries are only to be charged under adult supervision.

Rechargeable batteries are to be removed from the item before being charged.

Non-rechargeable batteries are not to be recharged.

The supply terminals are not to be short-circuited.

Always dispose of exhausted batteries properly.

Do NOT dispose of batteries in fire, they may leak or explode.

Warning! This item is not a toy. For decoration only. Small parts, choking hazard.

This product is intended for use by persons 15 years of age and older.

Not intended for use by children ages 14 years and younger.

#### WARNING

DO NOT TURN ITEM ON UNTIL YOU HAVE COMPLETELY FINISHED ASSEMBLY.
STAY CLEAR OF ITEM WHILE OPERATING.
DO NOT PLACE ITEM ON UNEVEN GROUND.
DO NOT PLACE WEIGHT ON ITEM WHILE IN OPERATION.

## 1-Year Limited Warranty

"Limited" Warranty Program

For a period of one (1) year after purchase, Haunted Hill Farm ("Manufacturer") will either repair or replace defective components in accordance with this Limited Warranty.

#### Sales and use taxes, plus shipping and handling charges are the responsibility of the consumer.

This warranty is between Manufacturer and the original purchaser and is valid only when accompanied by the original purchaser's sales receipt showing original date of purchase and location of purchase. Replacements under this warranty revert back to the date of original purchase for future warranty.

Manufacturer or its authorized dealer can accept or reject warranty claims based on its findings. This warranty applies in normal residential use only, where an issue with the product is due to a defect in material or workmanship. Manufacturer can make substitutions as required of materials, components, and sub-components of comparable value and utility. This warranty is limited to product repair or replacement (to be determined solely by Manufacturer). Warranty return is limited to only the single affected component.

This warranty covers only manufacturing defects and does not cover normal wear and tear, abuse or misuse, including: water damage, chemical damage, exposure to extreme heat or cold, abrasion or excessive weight. This product is intended to be used with standard ornaments only. This warranty is invalid if the product is not used for intended purpose. Manufacturer disclaims liability for any aspect of installation and any inconvenience caused by a defective part or component.

Certain items are not covered by this warranty. These include, but are not limited to the following:

- 1. Components subjected to abuse, including abuse intended to simulate failure.
- 2. Damages caused by retailer, shipper or installation crew (such as scratches, dents, tears, etc.).
- 3. Any part which merely exhibits normal wear yet functions essentially as new, including stretching of materials and stitching.
- 4. Tears, punctures, scratches or any damage caused by improper installation or use.
- 5. Items sold "as is" or floor models.

To make a claim, send a copy of the original sales receipt along with a brief description of the problem to the email address below. Please include your email address and daytime telephone or cell phone #. All items may be charged actual freight and handling costs. Repairs or replacement will be made at the Manufacturer's option.

THIS IS THE ENTIRE EXCLUSIVE EXPRESS LIMITED LIABILITY. THE MANUFACTURER NEITHER MAKES NOR IS RESPONSIBLE FOR ANY OTHER WARRANTIES, EITHER EXPRESS OR I MPLIED, I NCLUDING THOSE OF RETAILING DEALERS. THIS EXCLUSIVE REMEDY IS LIMITED TO RECEIPT OF A CREDIT IN CONNECTION WITH THE REPAIR OR REPLACEMENT OF ANY PRODUCT OR COMPONENT DEEMED TO BE DEFECTIVE UNDER THE TERMS AND CONDITIONS AS STATED IN THIS WARRANTY. NEITHER HAUNTED HILL FARM, THE PRODUCT MANUFACTURER NOR ITS AGENTS SHALL BE LIABLE IN ANY CASE FOR INCIDENTAL, INDIRECT, SPECIAL OR CONSEQUENTIAL DAMAGES RESULTING FROM THE USE OF THIS PRODUCT OR ARISING OUT OF ANY BREACH OF THIS WARRANTY OR NEGLIGENCE EVEN IF IT HAS BEEN ADVISED OF THE POSSIBILITY OF SUCH DAMAGES. EXCEPT AS OTHERWISE MAY BE REQUIRED BY LAW, THERE ARE NO OTHER EXPRESS OR IMPLIED WARRANTIES OTHER THAN THE WARRANTY DESCRIBED HEREIN, AND ALL OTHER WARRANTIES, INCLUDING ANY IMPLIED WARRANTY OF MERCHANTABILITY OR FITNESS FOR A PARTICULAR PURPOSE ARE EXPRESSLY DISCLAIMED.

Boo@HauntedHillFarm.com 1-888-840-4559